

iO – OIA Conference Saturday October 4th 2014



How Osteopathy is taught and Regulated in Anglophone and Francophone countries around the world

Peter Doelger



What is the current state of affairs of Osteopathy in Anglophone and Francophone countries around the world?

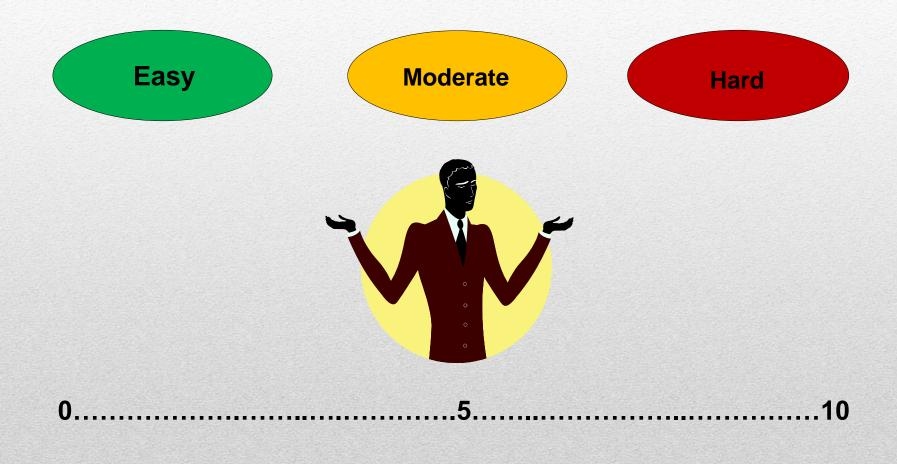


What steps must be taken to validate the credentiels from one country in order to legally practice Osteopathy in another?

Countries concerned



Ease of Integration





Studies: 4 years part-time

Schools: 1

Professional Associations: 1

Licencing Body: Ø







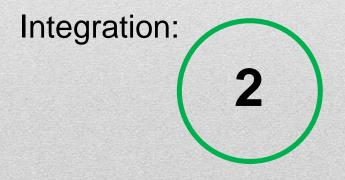


Studies: variable

Schools: 15

Professional Associations: 24

Licencing Body: variable







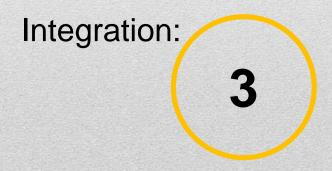



Studies: variable


Schools: 57

Professional Associations: 14

Licencing Body: Ø







Belgium

Studies: variable

Schools: 5

Professional Associations: 7

Licencing Body: Groupement National Représentatif des Professionnels de l'Ostéopathie (GNRPO)*







Studies: Ø

Schools: 0

Professional Associations: 1

Licencing Body: Allied Health Professions Council of South Africa (AHPCSA)










Studies: 5 years full-time

Schools: 1

Professional Associations: 1



Licencing Body: Conférence Suisse des Directrices et Directeurs de la Santé (CDS)





Studies: 4 years full-time -or-5 years part-time

Schools: 11

Professional Associations: 6

Licencing Body: General Osteopathic Council (GOsC)







Studies: 5 years full-time

Schools: 3

Professional Associations: 1

8





Licencing Body: Australian Health Practitioner Regulation Agency (AHPRA) / Osteopathy Board of Australia (OBA)



Studies: 5 years full-time

Schools: 1

Professional Associations: 1

Licencing Body: Osteopathic Council of New Zealand (OCNZ)







Studies: \geq 8 years full-time


Schools: 29

Professional Associations: 8





Licencing Body: National Board of Osteopathic Medical Examiners (NBOME) / state medical boards



Country	Licencing body	Schools	Associations	Inhabitants per Osteopath
France	no	57	14	2,987
United States	yes	29	8	4,467
Belgium	*	5	7	7,399
New Zealand	yes	1	1	10,397
Switzerland	yes	1	1	10,400
United Kingdom	yes	11	6	13,232
Australia	yes	3	1	13,590
Canada	no	15	24	28,236
Ireland	no	1	1	36,166
South Africa	yes	0	1	1,038,862



Questions

