

Paediatric Capabilities

Stiofán Mac Suibhne

OCNZ Project Officer

Drivers for Development of Paediatric Capabilities

- Serious Complaint relating to a Child (2009)
 http://tinyurl.com/Rodriguez-Case
- Statutory duty to determine mechanisms for ensuring practitioners are competent
- Align the osteopathic scope of practice with the strategic direction
- Reduced doctor time will require maximising the services delivered in primary care by allied health professionals.


Drivers for Development of Paediatric Capabilities

- Indigenous health closing the gap
- The changing demographic Western societies are graying But NZ larger family sizes in Māori & Pasifika
- Staking a claim for the osteopathic skill set
- Inter-ministerial Working Party on Children
- Serious criminal case including a child victim (2012)

What's Missing?

- A vision for osteopathic paediatric practice not reverse-engineered from curricula
- We need to develop a knowledge, skills & attitudes framework for working with children in the NZ context
- How can we teach / assess paediatric manual therapy skills in osteopathy?
- Vocational Scope for Paediatric Practice models of advanced practice

From the Ivory Towers to the Swampy Lowlands of Practice



Progress not perfection



New Zealand Healthcare Regulation





MANATŪ HAUORA







Te Kaporeihana Āwhina Hunga Whara

Overcoming barriers



Osteopathic Exceptionalism & Magical Thinking – We are just different!

Health Practitioner Competence Assurance Act (2003)

(1) The principal purpose of this Act is to *protect the health and safety of members of the public* by providing for mechanisms to ensure that health practitioners are competent and fit to practise their professions.







Capabilities Framework



Capabilities for Osteopathic Practice

Interprofessional Relationships

Clinical Analysis

Professional & Business Activities Primary Healthcare Responsibilities

Osteopathic Care &Scope of Practice

Person
Orientated Care
& Commuication

Authors:

Caroline Stone, Prof Paul Hager and Prof David Boud University of Technology Sydney (UTS) Funded by the New South Wales Osteopathic Registration Board January, 2009

New Zealand Osteopathic Profession

















Phase 1: Review of Osteopathic Paediatric Practice (2010/12)

- Survey Profession –conditions osteopaths are seeing in practice and how are they treating them (22% response rate)
- 81% Treated Children
- Data related to 289 children / 757 Treatments
- Review of international paediatric curricula
- Delphi Group of 10 osteopaths recognised as 'expert' paediatric practioners
- Identifying how experts developed their skills

Patients less than 6 weeks old

Top 10 conditions for these patients (n=59)

Colic	32%
Feeding problem	31%
Fussy baby	29%
 Sleep disturbance 	27%
 Gastro-oesophageal Reflux 	22%
 Abdominal pain 	20%
new baby check	15%
 Plagiocephaly 	15%
Torticollis	7%
Constipation	5%

Patients Aged 6 weeks - 11 months at initial presentation

Top 10 conditions for these patients (n=53)

Colic	32%
Feeding problem	32%
Fussy infant/baby	32%
 Sleep disturbance 	30%
 Gastro-oesophageal Reflux 	26%
 Plagiocephaly 	21%
 Abdominal pain 	19%
Torticollis	11%
Conjunctivitis	6%
constipation	6%

Patients between 1 and 4 years at initial presentation

Top 10 conditions for these patients (n=29)

Otitis media (chronic)	28%
Behavioural problems	14%
Feeding problem	14%
 Upper respiratory infection 	14%
Neck pain	10%
 Sleep disturbance 	10%
Abnormality of gait	7%
Colic	7%
Failure to Thrive	7%
Headache (not migraine)	7%

Patients aged between 5 and 12 years at initial presentation

Top 10 conditions for these patients (n=71)

Neck pain	30%
Leg pain	25%
Headache (not migraine)	23%
Lumbar back pain	23%
 Thoracic back pain 	23%
 Sports injuries 	20%
Muscle spasm	11%
 Behavioural problems 	8%
 Abnormality of gait 	7%
Head Injury	7%

Patients between 13–18 years at initial presentation

Top 10 conditions for these patients (n=59)

Neck pain	53%
Sports injuries	43%
 Lumbar pain 	46%
Thoracic pain	44%
Headache (not migraine)	31%
Leg pain	31%
Muscle spasm	22%
 Head Injury 	8%
 Uncomfortable defecation 	8%
Abdominal pain	4%

Summary Findings 2011

- Globally no osteopathic regulator has developed set of capabilities for paediatric practice – whatever standards apply are embedded within a general set of capabilities
- Most paediatric patients are being treated non-cranially for musculoskeletal presentations
- Paediatrics has become somewhat confused with cranial osteopathy as a technique.

Summary Findings 2011

- Youngest age 8 for HVLA
- Different presentations predominate at the various stages of child development
- University accreditation processes silent on paediatrics
- Exposure to paediatric patients in preregistration training inadequate / happenstance
- International curriculum scan useful context but dominated by procedural / technical approaches

Phase 2: Review of Osteopathic Paediatric Practice (2013/14)

- Review and update Osteopathic Capabilities to incorporate paediatric practicehttp://tinyurl.com/lya94hm
- Develop methodologies for identifying KSA for osteopathic paediatric practice
- Standard of Care / Treatment Pathways
- Develop assessment methodologies
- Restricted HVLA & Internal techniques in children

Standard of Care / Treatment Pathways

- Normal child development
- Diagnostic competencies
- Pathophysiology
- Evidence / Biological Plausibility
- Other management strategies

Under I Yr - Standards of Care Case Templates for common and 'not to be forgotten' conditions

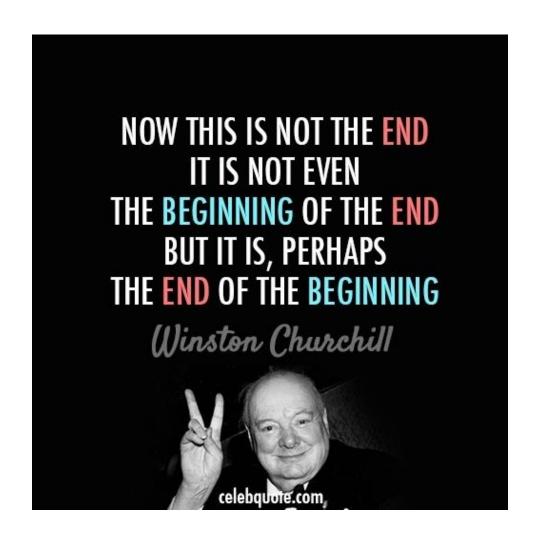
- Colic & constipation
- 2. Suck and latch
- 3. Birth trauma
- 4. Plagiocephaly and altered head shape.
- 5. Congenital hip dysplasia.
- Torticolis
- Shoulder dystocia / brachial plexus injury.
- 8. Meningitis
- 9. Reflux

Over I yr / Under 5 Yr - Standards of Care Case Templates

- Neck pain
- Otitis Media / EENT
- 3. Minor mechanical trauma
- 4. Headaches
- Asthma
- 6. Perthes
- 7. Dyspraxia
- 8. Juvenile RA
- Sleep
- 10. Abnormal Gait

Over I yr / Under 5 Yr - Standards of Care Case Templates

- Growing pains
- Osgood Schlatters
- 3. Severs disease
- 4. Chondromalacia Patellae
- 5. Post fracture rehabilitation
- Adolescent Scoliosis
- 7. Spondylolysthesis
- 8. Slipped Upper Femoral Epiphysis
- Learning delay / autism spectrum
- 10. Headache



Phase 3: Multi-disciplinary Input

- Using network of Primary Care professionals receiving / making referrals to osteopaths
- Wider focus on determinants of health & embedding osteopathic practice in the healthcare system
- Flesh out standard of care pathways
- Self-study & ePortfolio Assessment High Trust process
- Vocational Scope of practice for paediatrics Advanced practice
- Acknowledge that for some Change is Pain



www.osteopathiccouncil.org.nz

@OsteoRegulation



Stiofán Mac Suibhne - OCNZ Project Officer stiofan@osteopathiccouncil.org.nz